

MITI-3V1 7mm Ultra-Miniature Reed Switch





Description

The MITI-3V1 ultra-miniature reed switch is a normally open switch with a 7.00mm long x 1.80mm diameter (0.276" x 0.071") glass envelope, which is capable of switching 170Vdc at 10W. It has a high insulation resistance of 10^{12} ohms minimum and low contact resistance of less than 150 milliohms.

The MITI-3V1 is also available in a surface mount version, that is, MISM-3V1.

Features

- Ultra-miniature, normally open switch
- Capable of switching 170Vdc or 0.25A at up to 10W
- Available sensitivity range 6-10 AT

Agency Approvals

Agency	Agency File Number	Ampere-Turns Range		
c FU °us	E47258 E471070	6-10 AT		
Œx>	DEMKO 14 ATEX 1393U	6-10 AT		

Benefits

- Hermetically sealed switch contacts are not affected by and have no effect on their external environment
- Very low space requirement
- Zero operating power required for contact closure
- Excellent for switching microcontroller logic level loads

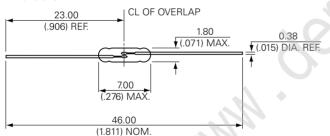
Applications

- Reed relays
- Security

- Metering
- Mobile phones

Dimensions

Dimensions in mm



Switch Type

Contact Form	A (SPST-NO)
Materials	Body: Glass Leads: Tin Plated Nickel Iron

Note: SPST-NO = Single-pole, single-throw, normally open

Electrical Ratings

Contact Rating ¹		Watt - max.	10
Voltage ³	Switching ²	Vdc - max.	170
	Breakdown ⁴	Vdc - min.	175
Current ³	Switching ²	A - max.	0.25
	Carry	A - max.	0.5
Resistance	Contact, Initial Insulation	Ω - max. Ω - min.	0.15 10 ¹²
Capacitance	Contact	pF - typ.	0.3
Temperature	Operating	°C	-40 to +125
	Storage ⁵	°C	-65 to +125

Notes:

- 1. Contact rating Product of the switching voltage and current should never exceed the wattage rating. Contact Littelfuse for additional load/life information.
- 2. When switching inductive and/or capacitive loads, the effects of transient voltages and/or currents should be considered. Refer to Application Notes AN108A and AN107 for details.
- 3. Electrical Load Life Expectancy Contact Littelfuse with voltage, current values along with type of load.
- 4. Breakdown Voltage per MIL-STD-202, Method 301.
- 5. Storage Temperature Long time exposure at elevated temperature may degrade solderability of the leads.

© 2015 Littelfuse littelfuse.com



MITI-3V1 7mm Ultra-Miniature Reed Switch

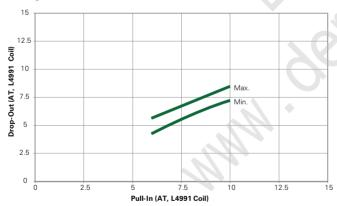
Product Characteristics

Operating Characteristics							
Operate Time ¹		0.45ms - max.					
Release Time ¹		0.2ms - max.					
Shock ²	11ms 1/2 sine wave	150G - max.					
Vibration ²	50-2000 Hertz	30G - max.					
Resonant Frequency		18.0kHz - typ.					
Magnetic Characteristics							
Pull-In Range ³	Ampere Turns	6-10					
Rating Sensitivity ⁴	Ampere Turns	10					
Test Coil		L4991					

Notes:

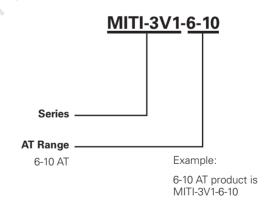
- 1. Operate (including bounce)/Release Time per EIA/NARM RS-421-A,diode suppressed coil (Coil II).
- 2. Shock and Vibration per EIA/NARM RS-421-A and MIL-STD-202.
- 3. Pull-In Range Contact Littelfuse for narrower AT ranges available.
- 4. Rating Sensitivity The value at which contact ratings and operating characteristics are determined. Derating may be required below this value.
- 5. Custom modifications of forming and/or cutting of reed switches are available. Please contact Littelfuse.

Drop Out vs. Pull-In Chart



Note: The chart represents the range of Drop-Out, minimum to maximum for a given

Part Numbering System



Additional Information







Resources



Packaging

Packaging Option	Packaging Specification	Quantity	Quantity & Packaging Code	Taping Width
Bulk	Bulk	2000	N/A	N/A